

<image><image><section-header>

Contents

1st Place	1
Lake news	1
Tournament Sponsor	2
Big Bass	3
Results (Places) / Pictures	4-6
Next Tournament	7
Important News/Reminders	8
Complete Results	9
AOY Race 2019	10
Sponsors	11-13

Mark & Bryce brought 13 fish to the scales in total and reported catching their fish in very deep water near bluff walls with Jigs.

Congratulations Mark & Bryce!



Bull Shoals was over 20' high due to the massive amount of flooding and rain that we have had this year. You were able to fish flooded campgrounds, playgrounds, picnic tables and get your boat back way back into some narrow creeks that are normally on dry land. The topwater bite was very good the few days before the tournament when there were overcast skies and rain most of the time. Like always, the conditions changed once the tournament started and left us with high skies for both days. The temperature was fairly cool and allowed for some enjoyable fishing. The topwater bite really slowed down and it seemed the best pattern for finding fish was getting your boat next to some steeper bluff walls and fishing soft plastics or jigs in 15+ foot of water.

Number of Boats	21
Number of Fish Caught	133
Total weight all Fish	247.30
Avg Weight per Fish	1.86
Avg Fish per Boat	6.33

 A PERSONAL APPROXIMATION CONTRACTOR 	
Water Temperature	High 70's to low 80's
Water Clarity	Clear (up to 20' visibility in some areas!)
Air Temp (Low/High)	65 / 85
Wind / Sky	Light wind - Sunny/Bluebird skies
Water Level	25+ feet high over normal pool

1



Tournament Sponsor

Midwest Drainlayers (314) 202-8101

Asian a standy



Big Bass

Tournament Big Bass



Andy Shands caught the tournament big bass weighing in at 4.04 lbs. on Saturday on a Trick Worm




Big Bass Of The Day - Saturday






Places




Matt Gharst & Dave Sona 2nd Place



Rich Harper & Jeremy Goins 3rd Place



Jim Romaine & Dave Schnable 4th Place



Craig Kuhn & Ryan Valett 5th Place



Rick & Shawn Tiemann 6th Place




Event Pictures



June 8-9 2019



Event Pictures





Next Tournament - Pomme de Terre June 29-30

Take Off Location	TBD
Tournament Hours (Saturday)	6:00AM - 1:00PM
Tournament Hours (Sunday)	6:00AM - 12:00PM
Tournament Directors (Saturday)	TBD
Tournament Directors (Sunday)	TBD

- Due to the high water we will likely not be able to launch or takeoff from Nemo Resort. The boat slips at Nemo will be inaccessible. Please stay tuned for further information regarding the tournament to be posted on FaceBook and on the Message Board.

POMME DE TERRE LAST FIVE YEAR CLUB HISTORY											
	2014	2015	2016	2017 (June)	2018 June						
# BOATS	21	22	24	24	26						
TOTAL FISH	174	140	200	190	294						
1ST PLACE LBS	29.24	28.63	31.25	65.19	34.83						
		BRUSH HOGS	SHAD CRANKBAITS								
1ST PLACE BAIT	SHAKEY HEAD / DROP SHOT	SPEED CRAWS	BRUSH HOGS	6XD, Jigs, Swimbaits, C-Rig	6XD, C-Rig						
BIG BASS LBS	3.77	6.00	5.32	5.40	4.86						
BIG BASS BAIT	PB&J JIG	CHIGGER CRAW	???	6XD	Brush Hog						
A IR TEMP	60-70'S	80'S	low 58 - high 82	low 64 - high 82	59/82 (Low/High)						
WIND	GUSTY	MEDIUM	LIGHT	Light	Light						
			Sat - Cloudy		Sat: Overcast/Rain						
SKIES	rain/clouds/downpour	doudy	Sun - Bluebird	Overcast / Rain	Sun: Sunny						
LAKE LEVEL	normal	8 FOOT HIGH	Normal	High (851') and falling	3' high						
WATER COND	stain / muddy from rain	clear	Stained	Stained / Heavy Stain	Stained						
WATER TEMP	78-82	85-88	Mid 70's	Mid 70's	Mid 80's						

LAKE RECORDS

BIG BASS: SCOTT MERTZ 6.34 POUNDS

HEAVY STRINGER: Rich & Jason Shaw 65.19 POUNDS JUNE 2017

Last Year's Top 10

		CR	EEI	BIG B	BASS		TOTAL			
E	BOAT	NAME			SAT		Penalty	WEIGHT	PLACE	COMMENTS
h	2A	Jason Shaw	5	5	3.06		0.25	34.83	1	6XD
	2B	Rich Shaw	3	3	3.27		0120	01100		Carolina Rig
F	19A	Eddie Hinrichs	5	2	3.87	4.86	0.25	29.60	2	Carolina Rig
	19B	Andy Shands	5	4						Brush Hogs
E	10A	Bob Shibe	5	4		4.45		27.31	3	Crankbaits
	10B	Griff Estes	5	3						(Rock Crawlers)
E	3A	Craig Kuhn	5	4	4.19			26.93	4	<u>, </u>
	3 B	Rich Harper	4	1	3.36					
	7A	Rick Tiemann	5	3			0.75	24.98	5	
	7B	Shawn Tiemann	5	5						
	6A	Scott Hasty	5	5			0.50	24.79	6	
	6B	Greg Shands	5	2						
	1A	Myles Midgley	5	5			0.25	24.72	7	
	1B	Joe DeCiechi	2	5						
	21A	Terry Stanek	5	3			0.25	24.01	8	
	21B	Lori Stanek	2	4						
	12A	Jim Trueman	5	1				23.56	9	
	12B	Sue Trueman	4	4		3.33				
	20A	Ken Rapp	5	3				20.10	10	
	20B	Bryan Moleski	5	0						



Important News / Reminders

For Lake Wappapello July 20-21 Tournament ONLY!

Entry Forms for Wappapello will need to be mailed to the following Address:

HAWG HAWLERS BASS CLUB ATTENTION: RICH HARPER 70 BLUEBIRD LANE WINFIELD, MO 63389

Entry forms will need to be received no later than 5pm on Wednesday July 17th.

Make sure you get your entry forms in as early as possible and check the Facebook and Message Board to make sure you are on the tournament roster. If you are concerned about your entry please let me know via Facebook, Message Board, or email at secretary@hawghawlers.com.





Complete Results

		CB	1	DIC I	DVCC		TOTAL		
BOAT	NAME	SAT SUN S			BASS SUN	Penalty	WEIGHT	PLACE	COMMENTS
17A	Mark Sweazea	4	4			1.75	21.94	1	Jigs
17B	Bryce Biggs	0	5						
1A	Matt Gharst	5	5				20.34	2	Drop Shot
1B	Dave Sona	0	3						
21A	Rich Harper	5	1			1.00	20.14	3	Ned Rigs
21B	Jeremy Goins	5	1						
2A	Jim Romaine	1	3				19.72	4	
2B	Dave Schnable	5	0	3.25					
9A	Craig Kuhn	2	1				16.55	5	
9B	Ryan Valett	3	3						~~~~~~~~~~~~~~~~~~~~~~~~~~~~~~~~~~~~~~~
19A	Rick Tiemann	1	2				16.01	6	
19B	Shawn Tiemann	2	3		3.48				
14A	Andy Shands	2	2	4.40			15.47	7	
14B	Eddie Hinrichs	0	2		3.07				
11A	Ryan Sutton	5	1		_		15.32	8	
11B	Craig Erb Jr.	2	0						
5A	Myles Midgley	2	3				15.11	9	
5B	Steve Midgley	0	4						
7A	Mike Parmentier	2	1				15.10	10	
7B	Mike Parmentier Jr.	4	1						
13A	Jason Shaw	2	4		3.52		14.80	11	
13B	Rich Shaw	1	0						
16A	Kevin Schuler	3	2				13.80	12	
16B	John Schmitz	1	1						
18A	Chris Himstedt	1	4				8.04	13	
18B	Andi Himstedt	0	0						
8A	Mick Schwent	1	2				7.34	14	
8B	Doris Schwent	1	0						
15A	Mike Jankowski	0	2				6.98	15	
15B	Tim Fleming Sr.	2	1						
3A	Dean Sullivan	0	0				6.27	16	
3B	Terri Sullivan	1	2		3.39				
12A	Steve Korn	1	1				6.19	17	
12B	Alex Korn	1	0						
6A	Curt Rogers	1	0				2.44	18	
6B	Jenni Rogers	0	0						
4A	Jerry Husak	0	1				2.07	19	
4B	Jeff Romaine	0	0						
10A	Henry Bockrath	1	0				1.86	20	
10B	Zack Bockrath	0	0						
20A	Mike Rounds	0	0				1.81	21	
20B	Maria Rounds	1	0						
	Total Fish	133		Tot	al We	ight	247.30		



AOY Standings (Top 75)

2019- Point Standings										Hawg Hawlers Bass Club of St. Louis, Mo.										P N							
	LAKE of Attendance (NUMBER OF FISH) CREEL									ATT		PLACE POINTS BIG								"Т"	L T	TOTAL					
POS	ANGLER	Trock	LOZ	Stock	TRock	BullSh	Pomme	Wap	POM I	Twain	LOZ	POINTS	POINTS	Trock	LOZ	Stock	TRock	BullSh	Pomme	Wap	POM II	Twain	LOZ	BASS	DIR	Y	POINTS
	Total Fish>	39	191	183	327	133	0	0	0	0	0	2619	816	61	56	42	72	42	0	0	0	0	0	36	53	3	3794
1	Rich Harper	4	7	10	10	6						111	15	4		5	6	4							4		149
2	Jason Shaw	3	7	10 10	8 10	6						102 93	15 12	7 8	2	3	4 5							9	3		140 129
4	Jeff Schwent Mick Schwent	1	6	10	10	3						90	12	0	2	6	7							4	3		123
5	Matt Gharst	-	4	7	8	10						87	12		-	4	-	5						-	3		111
6	Jeremy Goins	1	3	2	10	6						66	15	5			6	4							4		100
7	Mike Parmentier	1	5	8	7	3						72	15	1	6		_							5			99
8	Jim Romaine	0	3	5	10 4	4						66 63	15 15		7	<u> </u>	8	3						4	3	3	93 88
10	Myles Midqley Chris Himstedt	2	3	5	8	5						69	15		<u>'</u>										3	-	87
11	Dave Sona	-	4	10	3	3						60	12			4		5							3		84
12	Shawn Tiemann	0	9		7	5						63	12		5			1									81
13	Andy Shands	0	1	6	7	4						54	15			2								5			76
14	Rich Shaw	1	2	5	6	1						45	15	7		3	4										74
15 16	Steve Korn	0	3	6 7	10 5	2						54 51	12 15			2	3							4	3	_	72 72
17	Eddie Hinrichs Ryan Valett	0	2	2	6	6						48	15			2	1	2						4		_	66
18	Tim Fleming Sr.	0	5	4	4	3						48	15		1			-								\vdash	64
19	Scott Hasty			8	10							54	6				2										62
20	Jerry Husak	3		1	8	1						39	12	3			8										62
	Mike Parmentier Jr.	2	6	2	-	5						45	12	1													58
	Craig Kuhn Miha Tanhawahi	0	1 4	1	7	3						36 36	15 15		1		1	2									54 52
23	Mike Jankowski Steve Midgley	0	4	3	3	4					<u> </u>	36	15 6		1 7										3	\vdash	52 52
24	Rick Tiemann	0	4		4	3						33	12		5			1								\vdash	51
26	Jim Slee	0		10								30	6	4		5									3		48
27	Doris Schwent				10	1						33	6				7										46
28	Mark Svetina			7	6							39	6														45
29	Greg Shands	1	0	5	4		<u> </u>					30	12				2										44
30 31	Jeremy Hittler		3	4	9 3		<u> </u>					36 33	6 9													_	42
32	Jacob Jones JD Ketcherside	1	4	*	6		-					33	9													-	42
33	Dave Schnable	0	5		Ŭ	5						30	9					3									42
34	Alex Korn	0		3	4	1						24	12				3								3		42
35	Kody Yates			3	7							30	6														36
36	Mark Sweazea	0				8						24	6					6									36
37	Dan Bean		2		9 7		<u> </u>					27 27	3				5										35 33
	Darla Ketcherside Brvan Slaughter	1	2		5						-	21	9			<u> </u>										-	33
40	Corey Dickerson	<u> </u>	2	6								24	6												3		33
41	Dave Jankowski		-	-	9							27	3														30
42	Todd Blunt	0	1		6							21	9														30
	Ken Rapp	0	7									21	6		3												30
44	Patrick Priesmeyer		7									21	3		4												28 27
45	Chance Albertson Jim Trueman	0	3		4							21 21	6														27
40	Steve Vassallo	0	<u> </u>		7							21	6														27
48	Dean Sullivan	-	1		5	0						18	9														27
49	Greg Brock		4		2							18	6												3		27
50	Jason Kent		6									18	3		6												27
51	Grant Priesmeyer		6		_							18	3		4												25
52	Craiq Warren Kevin Schuler	0	1		6	5	-					18 18	6 6													\vdash	24 24
54	Mark Chapman		2		4	5	<u> </u>					10	6													\vdash	24
55	Joe DeCiechi	0	-	2	3							15	9													\square	24
56	Bryce Biggs					5						15	3					6									24
57	Ken Jones	0	2	1	1							12	12														24
	Sarah Butler	0		4								12	6			1								5			24
	Teddy Reim	4	<u> </u>	5	0							12 15	3 6	8		1										\square	23 22
61	Joey Butler Cody Svetina		-	5	6						-	15 18	0 3			-										\vdash	22
62	Ryan Sutton				Ť	6						18	3													\vdash	21
63	Don Dickerson	0	1	2								9	9												3	\square	21
64	Mark Forrest	0		1	1							6	9	6													21
65	Mike Fischer				5							15	3														18
66	Dan Durbin		3	1	_							12	6														18
67	Jimmy Dodd		1		3	2	<u> </u>					12 12	6													\square	18
60	Terri Sullivan Willie Wiedlich	1	<u> </u>		1	3						12	6 6													\vdash	18 18
70	Bryan Moleski	0	3		, J		<u> </u>					9	6		3											\vdash	18
	Scott Langanke	0	0		2							6	9												3		18
	Bernell Albertson		4									12	3														15
73	Dennis Speeler		4									12	3														15
74	Tom Seabaugh				4							12	3														15
75	John Schmitz		1			2						9	6														15



Sponsors 2019







Process Marketing Group



June 8-9 2019



Sponsors 2019











Midwest Drainlayers



Sponsors 2019

